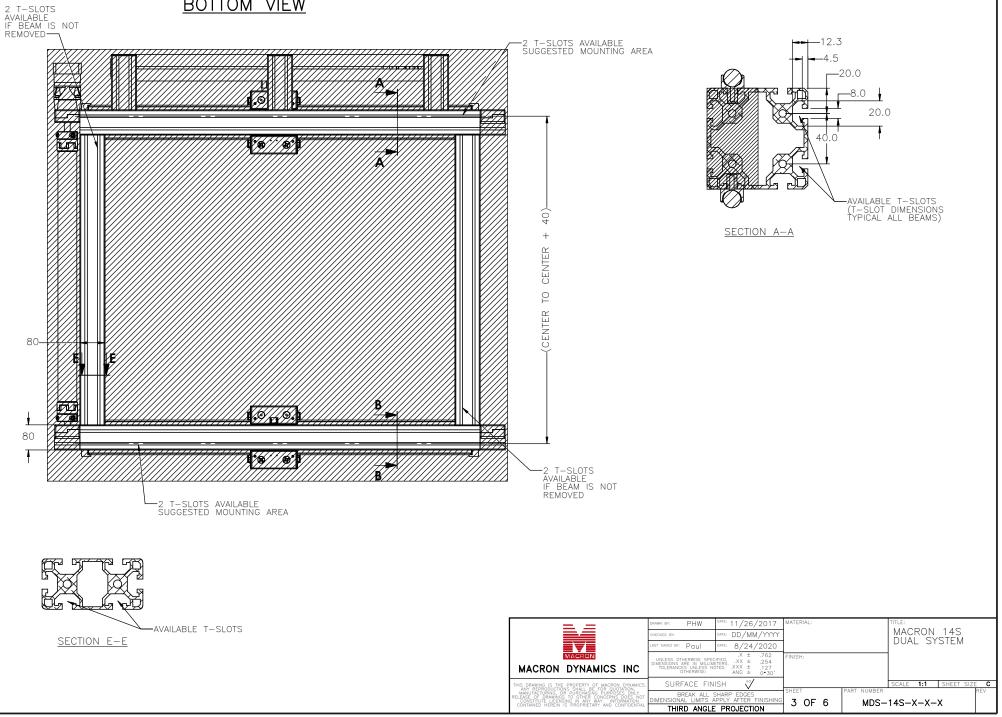
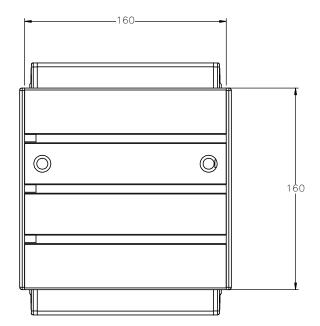


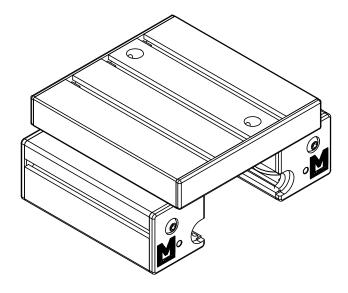
### GANTRY MOUNTING FEATURES

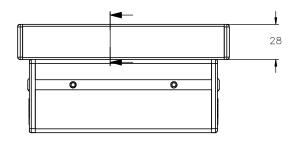
BOTTOM VIEW

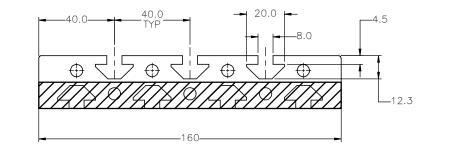


### CART MOUNTING FEATURES







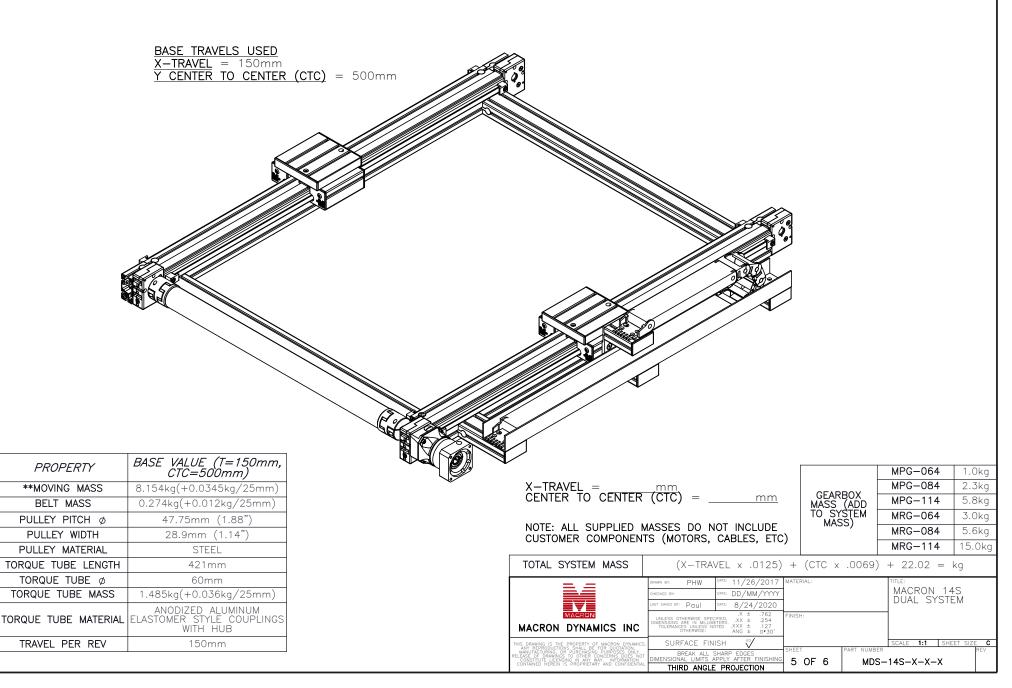


SECTION A-A



# MOTOR SIZING WORKSHEET

#### (INCREMENTAL ADDERS REFER TO MASS PER TRAVEL LENGTH)



### SPECIFICATIONS

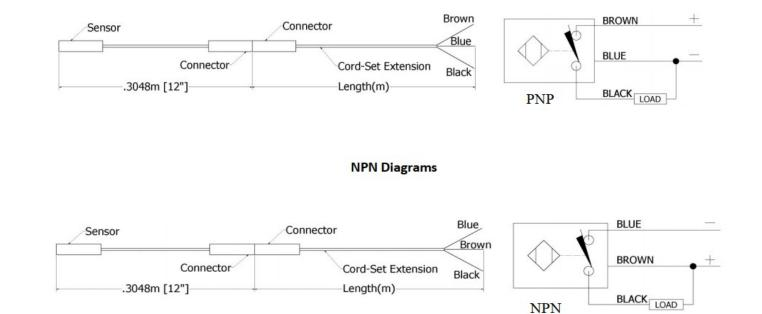
Sensor Type	Inductive		
Conser Size	Fits all 8mm		
Sensor Size	wide T-Slots		
Operating Voltage	10-30 VDC		
Voltage Drop Across Conducting Sensor	≤1.8 V at 100 mA		
Number of Conductors (AWG)	3x26 AWG		
Temperature Range	-40°C to 105°C		

## Part Number Configuration 244-\_\_-

PNP or NPN	NC or NO	02	Meters
PNP or NPN	NC or NO	06	Meters
PNP or NPN	NC or NO	12	Meters

Example: PNP, normally closed, cord-set extension length 6 meters = 244-PNP-NC-06

#### **PNP Diagrams**



KIT INCLUDES - SENSOR, CORDSET EXTENSION, AND MOUNTING HARDWARE

- [		drawn by: PHW	DATE: 11/26/2017	MATERIAL:	TITLE:
		CHECKED BY:	date: DD/MM/YYYY		T-SLOT SENSOR
		LAST SAVED BY: Paul	DATE: 8/24/2020		KIT
	MACRON	UNLESS OTHERWISE SPEC		FINISH:	
	MACRON DYNAMICS INC	DIMENSIONS ARE IN MILLINE TOLERANCES UNLESS NO OTHERWISE:			
	THIS DRAWING IS THE PROPERTY OF MACRON DYNAMICS. ANY REPRODUCTIONS SHALL BE FOR QUOTATION.	SURFACE FIN	ISH 💕		SCALE 1:1 SHEET SIZE C
	MANUFACTURING, OR PURCHASING PURPOSES ONLY. RELEASE OF DRAWINGS TO OTHER CONCERNS DOES NOT CONSTITUTE LICENSING IN ANY WAY INFORMATION	BREAK ALL S DIMENSIONAL LIMITS A	SHARP EDGES		NUMBER REV
	CONTAINED HEREIN IS PROPRIETARY AND CONFIDENTIAL		PROJECTION	6 OF 6	MDS-14S-X-X-X

